

NEXEDGE® VHF/UHF/700-800 MHz MULTI-PROTOCOL DIGITAL & ANALOG RADIOS

# An Industry First — Three Digital Protocols for Enterprise and Public Safety





# The NX-5000 Series – Supporting Digital Protocols plus FM Analog









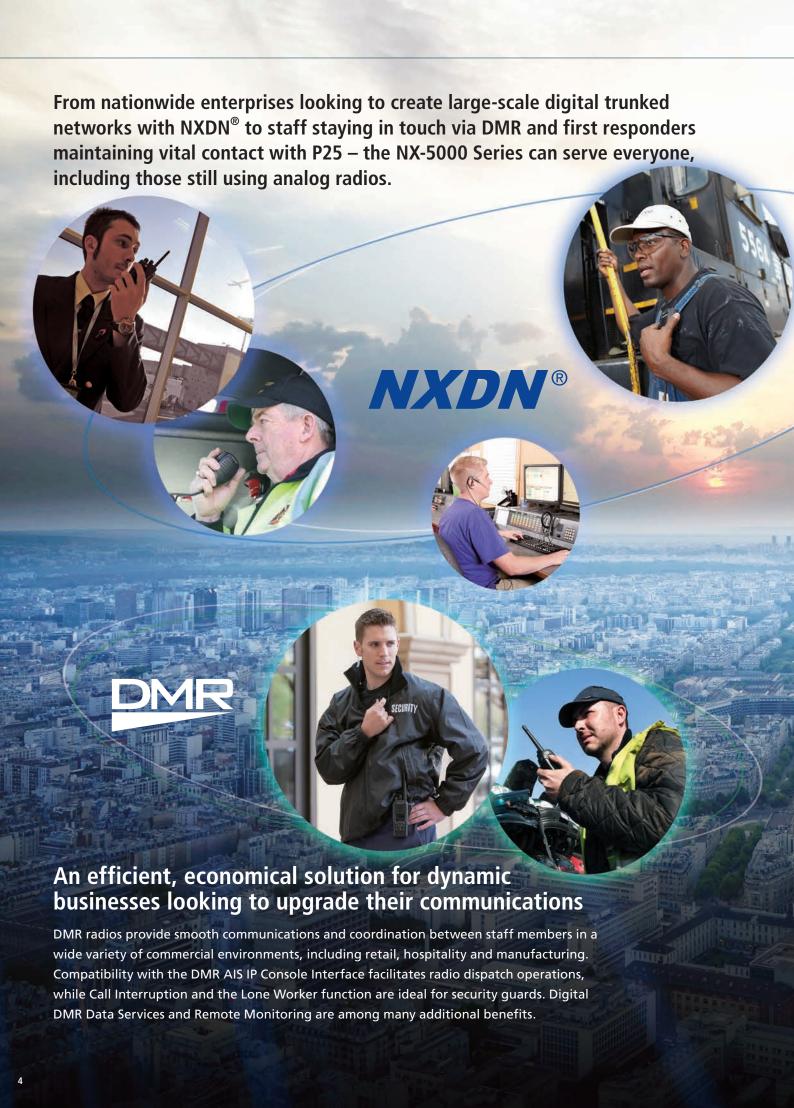
# NXDN®, DMR and P25

Radios are a lifeline for those who work on the front lines – crews tackling a four-alarm fire, utility engineers repairing ice-storm damage, or school guards responding to a security alert. They demand and deserve equipment that is truly fit for purpose, and then some.

To meet this demand KENWOOD has drawn on its extensive experience, its renowned technologies, and an expert analysis of market needs to develop NEXEDGE®. This innovative digital solution satisfies the most stringent requirements of today's mission-critical radio users. And now NEXEDGE leaps further ahead of the competition with NX-5000 Series portable and mobile radios, ready to serve in all public safety, public sector and commercial roles with flawless performance and advanced feature sets.

With a capacity over 1,000 sites, Gen2 is designed for NEXEDGE system operators and users, particularly public safety, utilities and large-scale manufacturing and other facilities with multiple sites and systems distributed over a wide area.

The NX-5000 Series truly sets a new standard.



# The Enterprise Network Solution with cutting-edge digital technologies for scalable operation-critical communications

Providing all the benefits of advanced digital technology such as increased effective coverage area and low noise for superior clarity, NXDN® has become established throughout the world, serving customers ranging from business & industrial to mission-critical. And now NEXEDGE® 2nd Generation (Gen2) delivers a quantum leap in network scale and capability – supporting networks with as many as 1,000 sites or 24 networks for wide area roaming and calling.

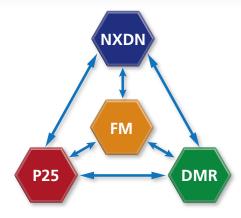


Round-the-clock public safety operations – involving the police and fire departments as well as EMS – can be extremely demanding for both personnel and equipment. That is why P25 radios are ruggedly robust and able to offer clear mission-critical communications in hot, dusty, noisy environments – even with sirens in the background. Additionally, features like Man-down Detection contribute to enhanced safety in the line of duty.

# NX-5000 SERIES FEATURES

#### **ONE-RADIO, MULTI-PROTOCOL SUPPORT**

The NX-5000 Series offers unsurpassed interoperability for a wide variety of users as it supports three digital CAIs — NXDN, DMR and P25 (Phase 1 & 2) — plus FM analog in a single radio. Best of all, a desired CAI can be selected at will, giving you the freedom to migrate at your own pace — whether you are intent on going fully digital, undecided about which digital system to pick, or just wanting to maintain both digital and analog for a while. An NX-5000 radio can simultaneously support two digital protocols plus analog, offering the following combinations: FM/DMR/NXDN, FM/NXDN/P25, and FM/DMR/P25.



**NXDN:** The NXDN air interface can fit into the very narrow 6.25 kHz bandwidth using FDMA technology. Ensuring spectrum efficiency, wide coverage and virtually unlimited scalability, it provides for nationwide expansion: Type-C Trunking Gen2 offers enhanced features, flexibility and performance, linking up to 1,000 sites or 24 networks.

**DMR:** For simple conventional communications, making use of existing infrastructure, DMR is an excellent, cost-effective solution. Being energy-efficient, it offers longer battery life. And thanks to 2-slot TDMA, it is possible to obtain 2 talk paths within an analog 12.5 kHz bandwidth, thus doubling the capacity. The NX-5000 Series supports Tier II conventional mode.

**P25:** This digital CAI ensures interoperability among public safety agencies in North America, Australia and New Zealand. The NX-5000 Series is compatible with Phase 1 (conventional and trunked), and Phase 2 (trunked).



#### **AUTOMATIC CALL SIGNAL IDENTIFICATION**

An NX-5000 Series radio automatically identifies a call signal – whether it's NXDN, DMR, P25, or FM analog – and transmits in the same mode received. Setting your radio to Mixed Mode allows the radio to wait for a call in both digital and analog modes in a digital/analog environment. Moreover, the new Geographical Zone function allows these radios to operate in any mode – conventional or trunked – in the same zone.

#### INTUITIVE DISPLAY & OPERABILITY



TFT

The 65,536-color TFT display allows the user to check at a glance on operating status, shown in multi-line text to convey more information.

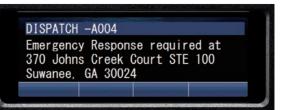
The portables feature a 1.74-inch (240 x 180 pixel) LCD that can be viewed clearly in direct sunlight or in the dark, even while wearing polarised sunglasses. The mobile models feature a 2.55-inch ( $154 \times 422$  pixel) TFT display with integrated

luminance sensor that automatically adjusts the brightness of the backlight. What's more, the optional remote control panel (KCH-20R) features a 2.75-inch (240 x 400 pixel) TFT display with Auto LCD Brightness mode to adjust display intensity for round-the-clock operation.

Further enhancing operating ease is the 4-way Directional-pad (D-pad) and 2-position lever switch, which offer intuitive control and can be operated with gloves on.



NX-5200/5300/5400 (actual size)



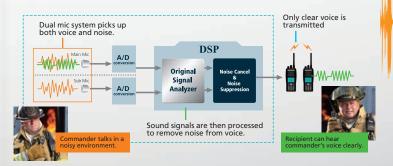
NX-5700/5800/5900 (actual size)

#### RENOWNED KENWOOD AUDIO



DSP

Benefitting from decades of KENWOOD experience and expertise, the NX-5000 Series offers superb audio quality even in very noisy environments. In addition to sophisticated sound analysis and optimization technologies, these radios feature Active Noise Cancelling based on leading-edge digital technology. Clear communications are assured.





#### **TOUGH & ROBUST**







IPX:

During the development stage, NX-5000 Series radios go through a number of stringent tests to make sure they can withstand harsh usage. In addition to MIL-STD-810 C/D/E/F/G environmental standards, NX-5000 portable radios comply with IP67/68 immersion standards, offering max. 2 hour protection at a depth of 1 meter\*. The rugged mobile radios comply with IP54/55\*\* dust/water ingress protection standards.





\*Applies for IP68

\*\* IP54: RF Deck of the mobile radio; IP55: Remote Control Head for the mobile radio

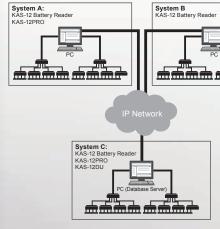
## NX-5000 SERIES FEATURES

#### INTELLIGENT BATTERY MANAGEMENT SYSTEM (Portables: option)


The Intelligent Battery System helps to extend battery lifetime and ensure that the batteries are optimally maintained so as to be ready for mission-critical operations. The system comprises the optional high-capacity Li-ion and Ni-MH Batteries (KNB-L1/L2/L3/N4), Intelligent Charger (KSC-Y32), and Battery Reader software (KAS-12 or KAS-12PRO, an upgrade option). Up to 60 Rapid Chargers can be chain-connected to a PC installed with the KAS-12 Battery Reader software, which can display and manage information: battery type, model name, voltage, temperature, discharge cycle, expected life, and remaining capacity.

Additionally, with KAS-12PRO (software upgrade license), data can be stored for up to 5,000 batteries for centralized management of their initial date of use, elapsed days, discharge cycle, remaining capacity and deterioration (end-of-life).

- Long Life Charging Mode: stops recharging at 80 % capacity to extend life.
- Up to 5,000 batteries can be managed at a time (requires KAS-12PRO).
- Deterioration (end-of-life) notification (requires KAS-12PRO).



Create Battery Reader
Management System over IP
networking by installing KAS-12DU
Battery Reader Database Utility on
a server and authenticating the
KAS-12PRO Software Upgrade
License for the system. Monitoring
is enabled only on a system with
KAS-12PRO authentication.



Battery conditions are displayed in color illuminated indicators on the charger, which are also displayed on a connected PC with the same color scheme. Color-coordinated patterns provide users with at-a-glance information for comprehensive battery management.


SERVICE LIFE

FLASHING GREEN

#### **BUILT-IN BLUETOOTH®**



Hands-free operation is vital for many NX-5000 users. The radios' built-in Bluetooth® module is compatible with Headset and Serial Port Profiles (ver. 3.0) and keeps your hands open for other important tasks you are into.



#### **GPS TO TRANSMIT YOUR POSITION**

COMPLETE



Featuring an integrated GPS module and antenna, NX-5000 portable radios can transmit positional data, enabling effective management when used with tracking applications like KAS-10 software. Mobile models can support GPS with the optional KRA-40G GPS Active Antenna.

#### **ENCRYPTION EQUIPPED**





DES

S AES

Secure communications are an essential requirement, especially for public safety applications. NX-5000 radios are equipped with 56-bit key Data Encryption Standard (DES) Encryption. For even higher protection there is the optional KWD-AE31 Secure Cryptographic Module, which supports the 256-bit Advanced Encryption Standard (AES) Encryption.

#### MULTIPLE CONFIGURATION (Mobiles: option)

The NX-5000 mobile series allows users to create a variety of configurations to suit diverse requirements by combining different options.

#### 1. Single Remote Control Head x Single RF Deck

Suited for distribution and courier services, this is the simplest configuration. The detachable front control panel of the NX-5000 mobile series is used as a Remote Control Head.





#### 2. Single Remote Control Head x Multi RF Decks

You can operate multiple radios (e.g. VHF and UHF) as if they were one by adding an NX-5000 mobile series RF Deck. This configuration is recommended for law enforcement agencies.





#### 3. Dual Remote Control Heads x Single RF Deck


One controller can be mounted on the dashboard, with the other at the rear. Useful for EMS applications.





#### 4. Dual Remote Control Heads x Multi RF Decks

This adds the convenience of a dual control head to the multi RF decks (3 max.) configuration. Two operators can control 2 radios (e.g. VHF and UHF) from separate control heads. Best suited for battalion chiefs.





#### SD CARD SLOT

For storing voice and data, memory capacity can be increased by up to a huge 32 GB.\*

\* Purchase a card separately.



#### SENSORS FOR USER SAFETY

Life-critical detection is built-in. When unusual behavior is detected by the acceleration and tilt sensors, one of three Emergency Modes – Man-down Detection, Stationary Detection, and Motion Detection – will be automatically engaged.

In addition to the built-in motion sensor, these portables feature a Lone Worker function that automatically places

the radio in Emergency
Mode if it is not operated
for a certain period of time.
Also the bright orange
Emergency Button is
located at the top
(portables) or front
(mobiles) of the radio for
high visibility and instant
access when needed.

Product shown is laying on its side viewing the top of the radio.



9

### NX-5200/5300/5400

#### **NEXEDGE VHF/UHF/700-800MHz** MULTI-PROTOCOL DIGITAL & ANALOG PORTABLE RADIOS



Choose between two portable configurations - one without a numeric keypad and the other with numeric keypad (16-key model).

#### **GENERAL FEATURES**

- Multi-Digital + FM Analog Operation
  - Gen2 & NXDN Conventional/ Type-C Trunking Protocol
  - DMR Tier II Conventional
  - P25 Conventional Trunking (Phase 1/Phase 2) Protocol
  - FM Analog Conventional & LTR
- Large, Color 1.74" (240 x 180 pixel) Transflective TFT Display
- Easy-to-follow GUI and Multi-line Text Display
- 1,000 mW Speaker Audio (@8 Ω, 5 % distortion)
- 4-way Directional-pad (D-pad) and 2-Position Lever Switch for intuitive control and operation
- 6 Front & 2 Side PF keys

- 12-Key Keypad Models Available
- Emergency / AUX Key
- FleetSync®/II, MDC-1200, QT/DQT, 2-Tone (Analog mode)
- Maximum of 4.000 CH/Radio capacity, 512 CH/Zone, 128 Zones
- Frequency Range
  - VHF: 136-174 MHz (NX-5200)
  - •UHF: 450-520 MHz, 380-470 MHz, (NX-5300)
  - ■700-800 MHz: RX: 763-776, 851-870 MHz TX: 763-776, 793-806, 806-825, 851-870 MHz (NX-5400)
- RF Output
  - ■VHF: 6-1 W (NX-5200)
  - •UHF: 5-1 W (NX-5300)
  - ■700-800MHz: 3-1 W (NX-5400)

#### **OPTIONAL ACCESSORIES**

#### ■ KNB-L1/L2/L3

Li-ion BATTERY PACK (IP67/68 immersion)



KNB-L1 7.4 V/2000 mAh

■ KNB-N4



KNB-L2 7.4 V/2600 mAh



KNB-L3 7.4 V/3400 mAh



KSC-Y32

RAPID CHARGER



KSC-32/32S RAPID CHARGER



■ KSC-326/326S MULTIPLE CHARGER (6-unit Rapid Rate)



**■ KBP-8** 

**BATTERY CASE** (12 AA Alkaline Batteries not included)



■ KAS-12/12PRO BATTERY READER/PRO (PC Software)

KWD-AE30/AE31 SECURE CRYPTOGRAPHIC MODULE

KPG-180AP OTAP MANAGER (PC Software)

#### **■ KRA-22**

VHF HELICAL ANTENNA (Low Profile)

#### **■ KRA-23**

UHF HELICAL ANTENNA (Low Profile)

#### **■ KRA-26**

VHF HELICAL ANTENNA (Standard Length)

#### **■ KRA-27**

UHF WHIP ANTENNA (Standard Length)

#### **■ KRA-32**

700/800 MHz WHIP **ANTENNA** 

#### **■ KRA-41**

**■ KRA-42** 

VHF STUBBY ANTENNA





#### **■ KMC-41D SPEAKER**

MICROPHONE (IP54/55)



#### **■ KMC-54WD**

SPEAKER MICROPHONE

- 2-mic digital noise cancelling via the radio's DSP
- 3.5mm-diameter earphone jack
- Complies with MIL-STD 810C/D/E/F/G
- IP65/67 Dust & Water\* \*The earphone jack cap must be closed tightly





Intrinsically Safe Batteries are also available. Contact your local KENWOOD dealer for details.

### NX-5700/5800/5900

#### NEXEDGE VHF/UHF/700-800MHz **MULTI-PROTOCOL DIGITAL & ANALOG MOBILE RADIOS**

#### **GENERAL FEATURES**

- Multi-Digital + FM Analog Operation
  - Gen2 & NXDN Conventional/Type-C Trunking Protocol
  - DMR Tier II Conventional
  - P25 Conventional/Trunking (Phase 1/Phase 2)
  - ■FM Analog Conventional & LTR Zones
- Large, Color 2.55" (154 x 422 pixel) TFT Display
- Easy-to-follow GUI and Multi-line Text Display
- Speaker Audio: 4 W/4  $\Omega$ ; 3 W/4  $\Omega$  for the Remote Control Head
- 6 Front PF keys & 4 Up / Down Selectors
- Emergency Button
- FleetSync®/II, MDC-1200, QT/DQT, 2-Tone (Analog mode)

- Maximum of 4,000 CH/Radio capacity, 512 CH/Zone, 128 Zones
- Frequency Range
  - ■VHF: 136-174 MHz (NX-5700/5700B)
  - •UHF: 450-520 MHz, 380-470 MHz (NX-5800/5800B)
  - ■700-800 MHz:

RX: 763-776, 851-870 MHz

TX: 763-776, 793-806, 806-825, 851-870 MHz (NX-5900/5900B)

- RF Output
  - ■VHF: 50-5 W (NX-5700/5700B)
  - •UHF: 45-5 W (NX-5800/5800B)
  - ■700 MHz: 30-2 W (NX-5900/5900B)
  - ■800 MHz: 35-2 W (NX-5900/5900B)

#### **OPTIONAL ACCESSORIES**

#### ■ NX-5700B/5800B/5900B RF DECK

#### **■ KCH-19** BASIC CONTROL **HEAD KIT**



■ KCH-20R FEATURED CONTROL HEAD



**■ KRK-14H** CONTROL HEAD INTERFACE KIT (Adapter for the Head)



**■ KRK-15B** CONTROL HEAD REMOTE KIT (Adapter for the RF Deck)



**■ KCT-71** REMOTE CONTROL CABLE (Available in 3 lengths of 5.2 m, 7.6 m, 0.5 m)



#### ■ KCT-73MIC EXTERNAL MIC KIT

(Cable length: 3m)







SECURE CRYPTOGRAPHIC MODULE

OTAP MANAGER (PC Software)







**■ KES-5** EXTERNAL SPEAKER (40 W max input, Requires KAP-2)



**■ KCT-23** DC POWER CABLE M: 10 ft (3 m) / M3: 23 ft (7 m)











**■ KPS-15** DC POWER SUPPLY (23 A max)

**■ KPS-16** DC POWER SUPPLY













Combination of DC Power Supply KPS-16 and Desktop Microphone KMC-53 for the mobile radio. Suitable for applications such as taxi dispatching system, etc.



#### **SPECIFICATIONS**

		Portable Radios			Mobile Radios			
GENERAL		NX-5200	NX-5300	NX-5400	NX-5700	NX-5800	NX-5900	
Frequency Range		136-174 MHz	Type 1: 450-520 MHz Type 2: 380-470 MHz	RX: 763-776, 851-870 MHz TX: 763-776, 793-806, 806-825, 851-870 MHz	136-174 MHz	Type 1: 450-520 MHz Type 2: 380-470 MHz	RX: 763-776, 851-870 MHz TX: 763-776, 793-806, 806-825, 851-870 MHz	
Max. Channels Per Radio				1	l hannels with option)			
Number of Zones					28			
Max. Channels Per Zone		512						
Channel Spacing	Analog	12.5/15/20/25*/30* kHz	12.5/25* kHz	12.5/25 kHz	12.5/15/20/25/30 kHz	12.5/25 kHz	12.5/25 kHz	
, ,	Digital	6.25/12.5 kHz	6.25/12.5 kHz	12.5 kHz (6.25 kHz)		6.25/12.5 kHz		
Power Supply			7.5 V DC ±20 %			13.6 V DC ±15 %		
Current Drain	Standby				0.45 A			
	RX	_			2.3 A			
	TX				13 A			
Battery Life	KNB-L1 (2,000 mAh)	10 hours / 6.5 hours						
(5-5-90/10-10-80 duty cycle)	KNB-L2 (2,600 mAh)	12.5 hours / 8.5 hours						
	KNB-L3 (3,400 mAh)	17 hours / 11 hours			_			
	KNB-N4 (2,500 mAh)	12 hours / 8.5 hours						
	KBP-8 (w/AA x12)		Power: Approx. 11 hours / 8 Power: Approx. 26 hours / 18					
Operating Temperature				-22° F to +140 °F	(-30 °C to +60 °C)			
Frequency Stability		±2.0 ppm	±1.0 ppm	±1.5 ppm		±1.0 ppm		
Dimensions (W x H x D)	Radio w / Control Head (KCH-19)		_		6.69 x 1.89 x 6.93 in (1	70.0 x 48.0 x 176.0 mm)	6.73 x 1.89 x 7.72 in (171.0 x 48.0 x 196 mr	
	KNB-L1 (2,000 mAh)	2.28 x 5.47 x 1.44 in (58.0 x 138.9 x 36.5 mm)			-			
Dimensions (W x H x D)	KNB-L2 (2,600 mAh)	2.28 x 5.47 x 1.56 in (58.0 x 138.9 x 39.5 mm)			-			
Radio w/ Battery,	KNB-L3 (3,400 mAh)				_			
Projections Not Included	KNB-N4 (2,500 mAh)	2.28 x 6.55 x 1.78 in (58.0 x 166.4 x 45.2 mm)			_			
	KBP-8 (w/AA x12)	2.64 x 8.59 x 2.12 in (67.0 x 218.3 x 53.9 mm)						
Weight (Net)	Radio w / Control Head (KCH-19)				3.53 lbs (1.6 kg)			
	KNB-L1 (2,000 mAh)	13.5 oz (382 g)			_			
Weight (Net)	t (Net) KNB-L2 (2,600 mAh) 14.3 oz (406							
Radio w/ Battery	KNB-L3 (3,400 mAh)		15.8 oz (449 g)			_		
	KNB-N4 (2,500 mAh)	20.4 oz (579 g)			_			
	KBP-8 (w/AA x12)	25.1 oz (712 g) K44431400 K44431500 ALH442000						
FCC ID	Type 1 Type 2	K44431400	K44431501	ALH442000	K44471100	K44471200	K44476300	
	Type 1	282F-431400	K44431301	282D-442000	282F-471100	K44471201	282F-478500	
IC Certification	Type 2	2021 431400	282F-431501	2020 442000	2021 471100	282F-471201	2021 470300	
RECEIVER	Type 2	NX-5200	NX-5300	NX-5400	NX-5700	NX-5800	NX-5900	
Sensitivity	NXDN 6.25 kHz Digital (3 % BER)				0 µV			
,	NXDN 12.5 kHz Digital (3 % BER)	0.25 µV						
	DMR Digital (5% BER)	0.25 µV						
	DMR Digital (1% BER)	0.40 µV						
	P25 Digital (5 % BER)	0.25 µV						
	P25 Digital (1 % BER)	0.40 µV						
	Analog (12 dB SINAD)	0.25 µV						
Selectivity	Analog @ 12.5 kHz	67 dB 64 dB			71	dB	70 dB	
	Analog @ 25 kHz	73 dB			81 dB 78 dB			
ntermodulation			73 dB 75 dB		80 dB			
Spurious Rejection		80 dB	80 dB 75 dB		85 dB			
Audio Distortion			3 %		2 %			
Audio Output Power TRANSMITTER		500 mW/8 Ω (3 % Distortion) / 1,000 mW /8 Ω (5 % Distortion)			4 W/4 Ω (Remote Control Head: 3 W/4 Ω)			
RF Power Output Power		NX-5200 6 to 1 W	NX-5300 5 to 1 W	NX-5400 3 to 1 W	NX-5700 50 to 5 W	NX-5800 45 to 5 W	NX-5900 30 to 2 W (700 MHz)	
		+					35 to 2 W (800 MHz)	
Spurious Emission			-70 dB		-73 dB	-75 dB	-80 dB	
FM Hum & Noise	Analog @ 12.5 kHz	40 dB			45 dB 40 dB			
A. dia Distantian	Analog @ 25 kHz	45 dB			50 dB 45 dB			
Audio Distortion  Emission Designator			2 16K0F3E, 14K0F3E*, 11K0F3E, 8K10F1E, 8K10F1D, 8K10F1W, 8K30F1E, 8K30F1D, 8K30F7W,			16K0F3E, 14K0F3E*, 11K0F3E, 8K10F1E, 8K10F1D, 8K10F1W, 8K30F1E,8K30F1D, 8K30F7W,		
9.11		7K60FXE, 7K60FXD, 4K00F1E, 4K00F1D, 4K00F7W, 4K00F2D			7K60FXE, 7K60FXD, 4K00F1E, 4K00F1D, 4K00F7W, 4K00F2D			

#### APPLICABLE MIL-STD & IP

MIL Standard	810C Methods/ Procedures	810D Methods/ Procedures	810E Methods/ Procedures	810F Methods/ Procedures	810G Methods/ Procedures				
Low Pressure	500.1/I	500.2/ I, II	500.3/ I, II	500.4/ I, II	500.5/ I, II				
High Temperature	501.1/ I, II	501.2/ I, II	501.3/ I, II	501.4/ I, II	501.5/ I, II				
Low Temperature	502.1/ I	502.2/ I, II	502.3/ I, II	502.4/ I, II	502.5/ I, II				
Temp. Shock	503.1/ I	503.2/ I	503.3/1	503.4/ I, II	503.5/1				
Solar Radiation	505.1/ I	505.2/ I	505.3/1	505.4/1	505.5/1				
Rain	506.1/ I, II	506.2/ I, II	506.3/ I, II	506.4/ I, III	506.5/ I, III				
Humidity	507.1/ I, II	507.2/ II, III	507.3/ II, III	507.4	507.5/ II				
Salt Fog	509.1/ I	509.2/1	509.3/1	509.4	509.5				
Dust	510.1/1	510.2/1	510.3/I	510.4/ I, III	510.5/1				
Vibration	514.2/ VIII, X	514.3/1	514.4/1	514.5/1	514.6/ I				
Shock	516.2/ I, II, V	516.3/ I, IV, V*1	516.4/ I, IV, V*1	516.5/ I, IV, V*1	516.6/ I, IV, V*1				
Immersion*2	_	_	_	512.4/1	512.5/l				
International Protection Sta	ndard								
Dust & Water	IP54, IP55*3	IP54, IP55*3							
Immersion*2	IP67, IP68*4	IP67, IP68*4							

<sup>\*1:</sup> Shock (Crash Hazard) standard for 810D/E/F/G Method/Procedure V applies only for the mobile radios \*2: Immersion standard applies only for the portable radios \*3: IP54: RF Deck of the mobile radio; IP55: Remote Control Head for the mobile radio \*4: Conditions: Portable radio immersed for 2 hours at a depth of 1 meter

#### JVCKENWOOD USA Corporation

**Communications Sector Headquarters** 3970 Johns Creek Court, Suite 100, Suwanee, GA 30024-1265

Order Administration/Distribution

P.O. BOX 22745, 2201 East Dominguez St., Long Beach, CA 90801-5745

www.kenwood.com/usa

#### JVCKENWOOD Canada Inc. Canadian Headquarters and Distribution 6070 Kestrel Road, Mississauga, Ontario, Canada L5T 1S8

www.kenwood.ca



<sup>\*25</sup> and 30 kHz are not included in the models sold in the USA or US territories. \*\*800MHz band only for NX-5400 and NX-5900.
P25 Digital measurements made per TIA 102CAAA, analog measurements made per EN Standards or TIA 603 and specifications shown are typical. Specifications are subject change without notice, due to advancements in technology.

<sup>●</sup> The Bluetooth word mark and logos are registered trademarks owned by the Bluetooth SIG, Inc. ● SD and microSD are trademarks of SD-3C, LLC in the United States, and/or other countries ● AMBE+2<sup>TM</sup> is a trademark of Digital Voice Systems Inc. ● Windows® is a registered trademark of Microsoft Corporation. ● NXDN<sup>TM</sup> is a trademark of JVCKENWOOD Corporation. ■ FleetSync® is a registered trademark of JVCKENWOOD Corporation.